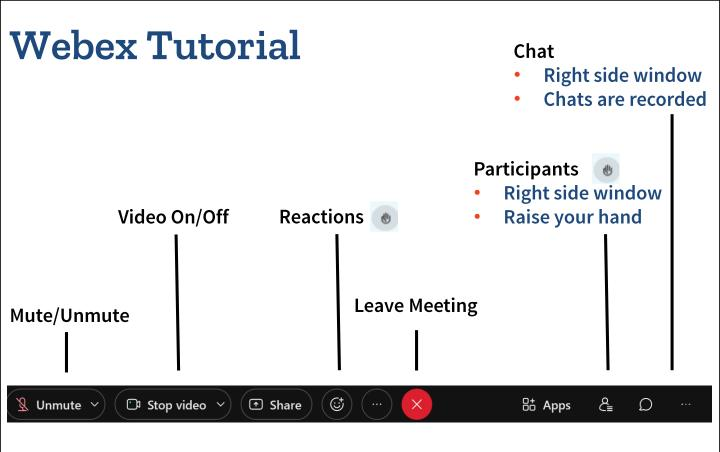
HB 2017 Transit Advisory Committee September 16, 2022









Meeting Agenda

Public Comment	8:30 a.m.
----------------	-----------

- FY24-25 STIF Plan Outreach Final Results 8:35 a.m.
- Special Transportation Funds (STF) & STIF 9:15 a.m.
- Final Vote on Out of District Distributions 9:45 a.m.



Public Comment





Schedule

FY24-25 STIF Plan Development Timeline

	Jan '22	Feb '22	Mar '22	Apr '22	May '22	Jun '22	Jul '22	Aug '22	Sep '22	Oct '22	Nov '22	Dec '22	Jan '23
Process Begins													
Update Equity Map													
DDOT revenue projections available											Approv	e plan be	fore
Develop draft plan											submit	tal to TriN	/let
Public outreach (incl. CAT and TEAC)													
Refine the plan based on public input													
STIF Committee approves the plan													
TriMet Board adopts plan												*	
Prepare STIF application													
Submit application to ODOT													*
Advisory Committee meeting													
\star = Major milestone								W	e are	here		Ар	plication du Jan. 1



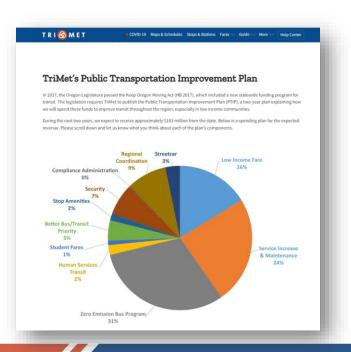
FY24-25 STIF Plan Outreach Final Results



- Email TriMet Riders Club and line notifications
- Social Media
 - Facebook
 - Twitter

6 Languages

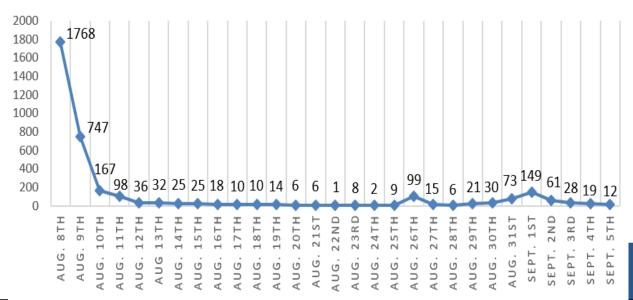
- Spanish (85)
- Russian (29)
- Chinese (13)
- Korean (11)
- Vietnamese (18)
- English (3,339)
 T R I O M E 1



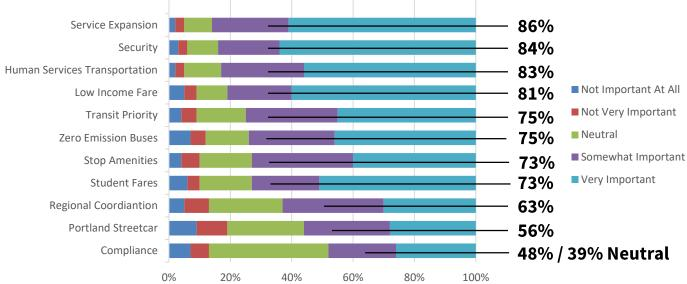
Survey

- Open Aug. 8th to Sept. 5th
- 3,495 responses as of Aug. 15th

FY24-25 STIF Plan Survey Responses Aug. 8th to Sept. 5th

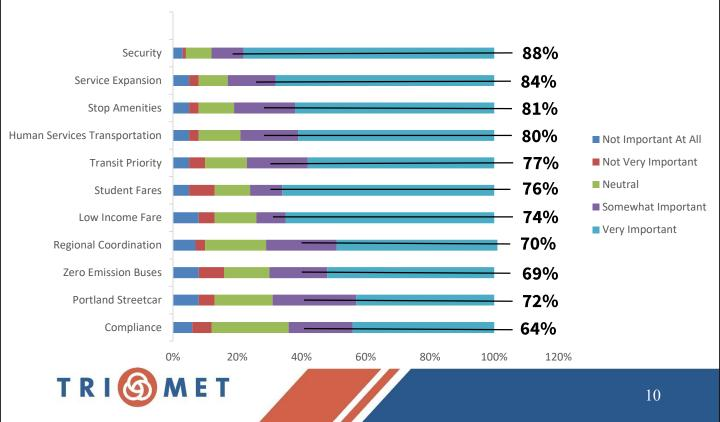


Survey Results – All Respondents (3,495)





Survey Results - Language Other Than English (156)



Special Transportation Funds & STIF



STF / STIF / State 5310

Available Funding	FY24-25
Special Transportation Funds (STF)	\$9,818,752
STIF	\$4,000,000
State 5310*	~\$7,450,000
Carryover	~\$4,256,000
Total:	~\$25,524752

*Not part of the STIF program

FY24/25 Requests: +\$43,000,000

T R I 🙆 M E T

Allocation Considerations

- Existing programs vs. new programs
- For existing programs, fund:
 - The lower of FY22/23 base + COLA or FY24/25 request
 - Fund request
- Carryover for capital only or include operating
- Allocation process must be completed by October 14th



Vote to Out of District Distributions



Out of District Distributions

The HB2017 Transit Advisory Committee approves a STIF plan for the entire 3-county area, not just the TriMet District.

- The counties and small transportation advisors are working on plans to be included with TriMet's plan.
- ODOT provides projections for the TriMet District and each county.
- Small transportation providers operate in both Washington and Clackamas counties
 - SMART (Washington & Clackamas)
 - Canby Area Transit (Clackamas)

- Sandy Transit (Clackamas
- South Transportation District (Clackamas)
- TriMet contracts with a consultant (David Evans & Associates) to determine how to break out funding between the counties and the small transportation providers.



Out of District Distributions

	2020 QCEW		ODOT STIF Formula Fund Allocation				
Area	Total Pay	TriMet District	FY 2024	FY 2025	Total		
Clackamas County Total							
Outside TriMet Service District	\$2,321,479,836		\$2,196,385	\$2,306,462	\$4,502,847		
Sub-County Allocation							
Clackamas County	\$540,785,839	23.29%	\$511,645	\$537,287	\$1,048,933		
South Clackamas Transportation District (SCTD)	\$239,137,961	10.30%	\$226,252	\$237,591	\$463,843		
City of Wilsonville	\$1,063,668,349	45.82%	\$1,006,352	\$1,056,787	\$2,063,139		
City of Canby	\$333,348,510	14.36%	\$315,386	\$331,192	\$646,578		
City of Sandy	\$144,539,177	6.23%	\$136,751	\$143,604	\$280,355		
Subtotal	\$2,321,479,836		\$2,196,385	\$2,306,462	\$4,502,847		
Washington County Total							
Outside TriMet Service District	\$649,041,327		\$653,448	\$686,197	\$1,339,645		
Sub-County Allocation							
Washington County	\$354,014,315	54.54%	\$356,418	\$374,281	\$730,698		
City of Wilsonville	\$295,027,012	45.46%	\$297,030	\$311,916	\$608,947		
Subtotal	\$649,041,327		\$653,448	\$686,197	\$1,339,645		
Multnomah County Total							
Outside TriMet Service District	\$72,911,229		\$63,346	\$66,521	\$129,867		
Data Sources:	Oregon Employment Department		Oregon Department of	Transportation			
	Revised by OED April 2022		September 2022				

T R I 🙆 M E T

Out of District Distributions

County	Provider	Distribution
Clackamas County		
	Clackamas County	23.29%
	SCTD (Molalla)	10.30%
	SMART (Wilsonville)	45.82%
	Canby Area Transit	14.36%
	Sandy Transit	6.23%
County	Provider	Distribution
Washington County		
	Washington County	54.54%
	SMART (Wilsonville)	45.46%

Meeting Adjourned



